Simplex

IDNet[™] I/O Devices

IDNet Communicating Devices, Internal Addressable Manual Callpoint

Features

Individual addressable manual fire alarm callpoints with:

- Power and data supplied via IDNet addressable communications using a single wire pair
- Enhanced aesthetics
- Designed for fast and easy installation
- Designed for EMI compatibility
- Surface or flush mounting options
- Test key allows the callpoint to be tested without breaking the glass
- Requires a special key to open the callpoint

Compatible with Simplex Model series 4010 and 4100U

Description

These addressable manual callpoints, with compact communications module, are easily installed to satisfy demanding applications. An integral individual addressable module (IAM) monitors status and communicates changes to the connected control panel via IDNet communications.

Specifications

Power and Communications	IDNet, 1 address per callpoint
Address Means	DIPswitch, 8 position
Device Type	KACPUL
Wire Connections	Spade terminals
Storage and Operating Temperature Range	14°F to 131°F (-10° C to 55° C)
Humidity Range	Up to 95% RH non-condensing
Ingress Protection	IP24D
Color	Red, RAL3001
Material	PC/ABS
Dimensions	3-5/8" H x 3-1/2" W x 1-1/16" D (93 mm x 89 mm x 28 mm)

 This product is not presently agency listed. Contact your local Simplex product supplier for the latest status.



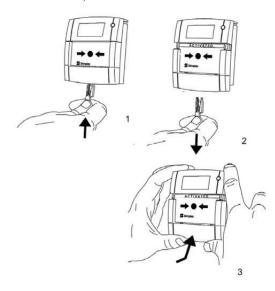
IDNet Addressable Manual Callpoint

Operation

Activation of the Simplex callpoint requires the glass element to be broken. Completing the action operates a micro-switch whose condition is signaled back to the control panel.

Callpoint reset requires the use of a special key (supplied with the callpoint) to remove the front cover which allows the glass element to be replaced.

Callpoint testing is performed by inserting the key fully into the bottom of the housing and pulling down, this releases the bottom of the housing and break glass element. To reset the callpoint, the bottom of the housing is pushed upwards until it locks in position. (See illustration below.)



Callpoint Testing

Application Reference

Refer to NFPA 72, the *National Fire Alarm Code*, and all applicable local codes for complete requirements for manual callpoints. The following summarizes the basic requirements:

- 1. Callpoints shall be located in the normal path of exit and distributed in the protected area such that they are unobstructed and readily accessible.
- 2. Mounting shall be with the operable part not less than 3-1/2 ft (1.1 m) and not more than 4-1/2 ft (1.37 m) above floor level.
- 3. At least one callpoint shall be provided on each floor. Additional callpoints shall be provided to obtain a travel distance not more than 200 ft (61m) to the nearest callpoint from any part of the building.
- 4. When manual callpoint coverage appears limited in any way, additional callpoints should be installed.

Product Selection

Addressable Manual Callpoints with Internal IAM

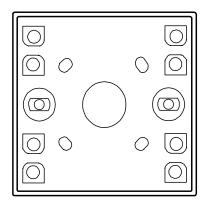
Model	Description
4099-9701	English callpoint with LED
4099-9702	English callpoint, no LED
4099-9703	English/Arabic callpoint with LED
4099-9704	English/Hebrew callpoint with LED
CN4099-9032	Chinese callpoint with LED

Accessories

Model	Description
515.001.021	Surface mount backbox for Simplex internal callpoints, 32 mm deep, 1-1/4"
4099-9706	Callpoint replacement glass, package of 10

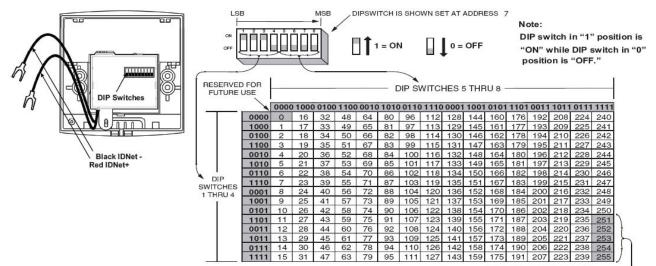
Mounting Information

Note: The callpoint fits directly to a UK switch/socket box. A minimum box depth of 25 mm is recommended.



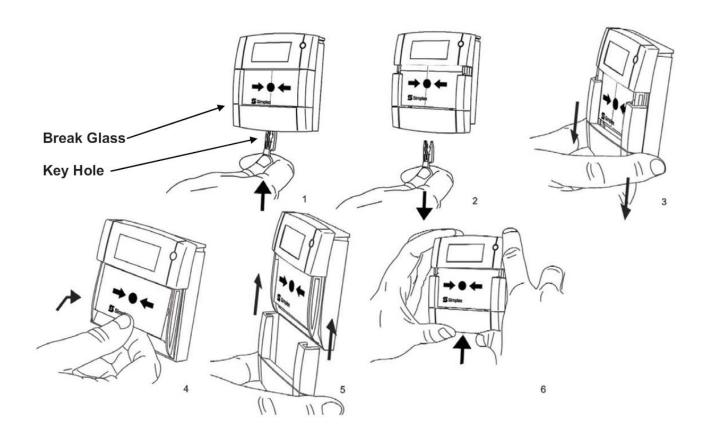
515.001.021 PC/ABS Backbox for surface mounting

Setting the Callpoint Address



RESERVED FOR FUTURE USE

Replacing the Break Glass Element



Tyco is a registered trademark of Tyco International Services GmbH and is used under license. Simplex, the Simplex logo, and IDNet are trademarks of Tyco International Ltd. and its affiliates and are used under license. NFPA 72 and National Fire Alarm Code are trademarks of the National Fire Protection Association (NFPA).

5 Simplex

Tyco Safety Products Westminster • Westminster, MA • 01441-0001 • USA www.tycosafetyproducts-usa-wm.com A0001-0006-3 3/2009

© 2009 Tyco Safety Products Westminster. All rights reserved. All specifications and other information shown were current as of document revision date and are subject to change without notice.